NOTIFICATION OF A FOOD STALL



TE AWA K					
☐ FOR STALLS TRADING IN FOOD ONCE PER YEAR☐ FOR STALLS TRADING IN FOOD FOR FUNDRAISING/CHARITABLE PURPOSES					
(up to 20 times maximum in calendar y					
		Adobe Acrobat V11 is required to fill this form online Download for free http://get.adobe.com/reader/			
i Notifications must be received at least five (5) working days before the event					
		d copy of the Food Safety Checklist which is attached list is not adhered to on the day of your event, you			
(Tick appropriate box)					
Trading in food once per year Unregistered commercial food stall – \$45					
Trading in food once per year Registered FCP		Receipt No.:			
Fundraiser/charitable food stall – no fee *Registered charity – please provide contact details		Date:			
Fee paid (if applicable)					
Name of event (if applicable)					
Person/organisation operating food stall					
Name of person in charge					
Address of person in charge					
Contact daytime phone number		Postcode			
Date(s) food stall to operate		Hours of operation			
Location of food stall					
Certificate of registration number (ie WEBB # or RBM# or FDL/PLU#		Expiry date (if applicable)			
Signed		Date			
OFFICE USE ONLY:					
Approval granted by		Date			

1.	Please list below the types of food that you will be selling at the stall (state if pre-packaged)
2.	LOCATION OF FOOD STORAGE AND PRE-PREPARATION OF FOOD Please give details on where food will be stored and prepared (eg address, name of premise)
3.	TRANSPORTATION OF FOOD PRIOR TO DELIVERY TO SITE
	Please give details on how food will be transported to site (refrigerated, insulated containers or hot holding equipment)
4.	FOOD PREPARATION AT SITE
	Please give details on what preparation will be done at the site
5.	STORAGE OF FOOD AND EQUIPMENT AT SITE-EQUIPMENT
J.	Please give details on how food will be stored at the site. You need to ensure you have enough hot holding or cold holding facilities
	for the quantity of food you are selling (eg fridges, chilli bins, baine maries, microwaves)
6.	COOKING OF FOOD AT SITE
	Please give details on how food will be cooked at the site. You need to ensure you have adequate cooking facilities for the food you are selling
	Journal of the second of the s
7.	FOOD PROTECTION
	Please indicate whether the stall will be screened and how food will be protected (eg gazebo)
8.	CLEANING
<u> </u>	Please indicate below where food utensils, appliances and equipment will be cleaned
	LIAND WACHING AND TOU ET FACULITIES AT SITE
9.	HAND WASHING AND TOILET FACILITIES AT SITE What facilities are to be provided at the stall for hand washing and what arrangements have been made for use of facilities at the event?

RSF-FORM-051F | August 2016 2 of 3

FOOD STALL CHECKLIST

Pre-event preparation and set up

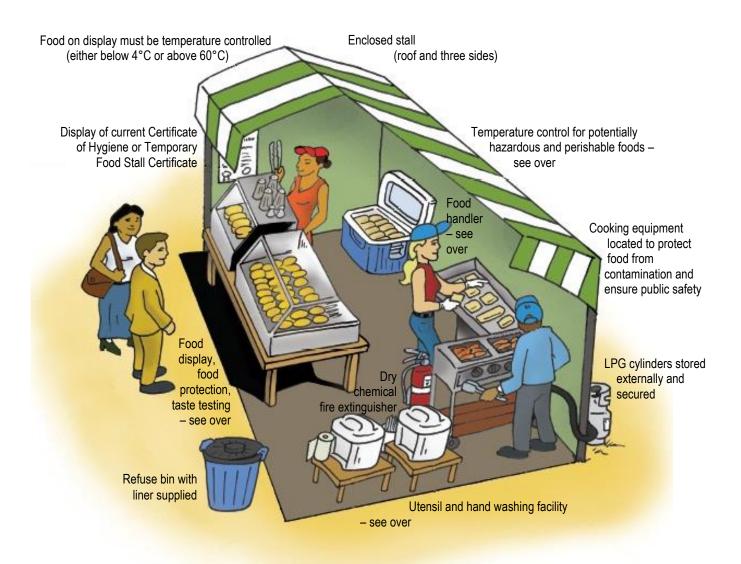
	For further information regarding this checklist, and food safety in general, contact an Environmental Health Officer at the Hutt City Council, telephone: (04) 570 6666			
Signed	Print Name			
	I have read and understood this checklist. I am aware that if these are not followed, my stall may be closed down			
Ц	All rubbish generated by the activities at the cooking area and at the venue in general must be kept tidily in bins with lids and collected and removed from the site at the end of the day			
	Stallholders operating a sausage sizzle or selling pre-packaged low risk foods are required to use disposable gloves (which are changed regularly) and an alcohol-based hand sanitiser			
	Stallholders selling medium to high risk foods are required to have a continuous supply of hot water for the washing of hands and cleaning of utensils at the stall site. All waste effluent water must be collected in a suitable container for disposal in a sewer drainage system			
	Only single service containers are permitted (plates, cutlery etc) Stallholders are required to have ready access to toilets (with wash hand basins), which are located in close proximity to their stall			
	Ensure all hot food is placed in a food warmer after cooking, or served immediately. Keep readily perishable food hot (above 60°C) or cold (at 5°C or less). A thermometer will be useful to verify temperatures			
	Cooked food, or vegetables eaten raw (lettuce, grated carrot etc) must not come into contact with raw meats or any surfaces or utensils used to prepare raw meats			
	gloves available People preparing and cooking food should not handle money			
	their ordinary clothes and/or hair People handling food must take care to regularly wash their hands. Keep a good supply of protective			
	Actual preparation of food at the event, as distinct from cooking of food, must be kept to a minimum People handling food must wear appropriate protective clothing to protect the food from contamination by			
	Cooking and hot or cold holding equipment will be adequate for the quantity of food being cooked/ sold (ie no small single burners underneath very large pots)			
Durir	ng the event			
	There must be some form of ground covering under the cooking and serving area (such as a polythene sheet etc)			
	For public safety, any cooking unit must not be facing the public or be accessible to the public. Stallholders utilising open fires (eg BBQs) must have access to a fire extinguisher or fire blanket. LPG cylinders are to be properly secured, stored in an open area and all connecting hoses must be in good repair			
	Food must be stored at least 450mm above the ground			
	Food must be transported and stored on site in covered containers and cold-stored in a refrigerator or chilly bin at a temperature less than 5°C, or hot-hold above 60°C			
	Food must be prepared as close as possible to the time of the event. If prepared the night before, all readily perishable food must be refrigerated. (Please note that food may only be reheated once. Any reheated food not sold on the day must be disposed of.)			

This copy to be signed and returned with your application form to: Hutt City Council, 30 Laings Road, Lower Hutt 5010, or Private Bag 31912, Lower Hutt 5040

RSF-FORM-051F | August 2016 3 of 3

MINIMUM STANDARDS FOR FOOD STALLS

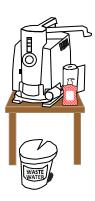




All foods prepared inside stall
No food stored directly on ground
Overall clean condition
Floor covering –easy to clean, impervious material

Low-risk

Minimum hand and utensil washing facilities for low risk food stalls



Cold water supply and hand santiser, paper towels and disposable gloves

Medium-to-high-risk – temporary

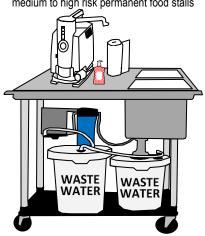
Minimum hand and adequate utensils washing facilities for temporary medium to high risk food stalls



Hot and cold water for cleaning and washing hands (hot water can be supplied using an urn or thermos). Plus an adequate supply of utensils

Medium-to-high-risk – permanent

Minimum hand and utensil washing facilities for medium to high risk permanent food stalls



One hot water system with a double sink – one for cleaning and the other for hand washing. Even if you have adequate utensils you still require wash-up facilities for spillages that may occur

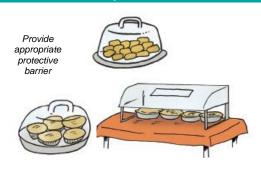
Please seek advice from an Environmental Health Officer to find out what category is appropriate for your situation

Food handlers



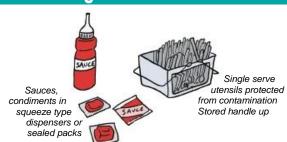
Hands must be washed whenever dirty, after handling raw food, or after visiting the toilet

Food display, food protection

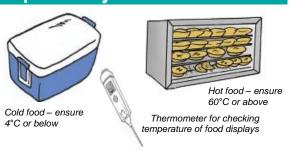


Signage must be provided to all taste testing stating "use of disposable tasting implements or utensils only

Sauces, condiments and single serve utensils



Temperature control of potentially hazardous food



Permanent food stall operators, must check with market organisers regarding specific conditions relating to the setup of stalls (eg some market operators may not allow gazebo style set ups – only mobile caravan units)

RSF-INFO-027 | March 2016 2 of 2